ABSTRACT:

Numerous studies have proven that green buildings can provide better overall environment for their occupants. Still, some studies have shown that green buildings were perceived to cause occupants dissatisfaction and discomfort. To prevent this, green refurbishment projects must consider current occupants' satisfaction and comfort level before charting refurbishment strategies. The present study is an initial part of a green refurbishment project, which is to investigate the performance of four conventional buildings in terms of satisfaction and comfort compared with green buildings from the current occupants' perception. The Building Use Studies (BUS) Methodology occupant survey was conducted on current randomly selected building occupants. Data collected were aggregated and the satisfaction and comfort indices were compared with the BUS benchmark and published datasets, which also adopted the BUS Methodology. The authors predicted that the conventional buildings perform less for all categories of satisfaction and comfort. However, in contrary the results showed that they perform better than green buildings in a commendable number of categories. The study also discovered that conventional buildings scored high 'forgiveness index', a measure for tolerance of the occupant for its indoor environment. This finding is essential in highlighting that green refurbishments improve its performance in providing better environment for the occupants, while improving the building physically.

Keywords: user perception; occupant survey; user comfort

INTRODUCTION:

Green buildings have been defined as buildings that were designed to reduce impact on natural environment and on the occupant (Zigenfus, 2008). Green buildings are achievable by building new and refurbishing conventional buildings through green refurbishments.

RESEARCH PROBLEM:

Numerous studies proved that green buildings, provide better environment for their occupants. However, a small number of studies showed that green buildings were perceived to cause occupants dissatisfaction and discomfort (Gou et al., 2013).

RESEARCH GAP:

Many studies were done to measure green building performance in isolation, or compared between two or more buildings. Only few were done on conventional buildings with the intention to measure the gap between their occupants' satisfaction and comfort and that of green buildings'. Unlike new green buildings, where all aspects of sustainability can be pre-planned, green refurbishments of existing buildings require investigations prior to the design stage where it involves the current occupants' input and participation (Umar et al., 2013).

OBJECTIVE

to examine occupants' perceived satisfaction and comfort of conven-	To compare the perceived satisfaction and comfort of occupants' from	How do users per ceive conventions buildings in their current condition
tional buildings prior to the refur- bishment planning stage	conventional build- ings and green buildings	Are conventional buildings more of less satisfactory and comfortable compared with green buildings?
REFERENCES: Baird, G. (2010). What the User~s Think of Sustainable.	Buildings - A Global Overview. Paper presented at the Sus	stainable Building Conference, New Zealand.

- Baruch, Y. (1999). Response Rate in Academic Studies-A Comparative Analysis. *Human Relations*, 18(4), 421-438. doi: 10.1177/001872679905200401
- Building Use Studies. (2011). The Building Use Studies (BUS) Occupant Survey: Origins and Approach Q&A. In B. U. Studies (Ed.). Gou, Z., Prasad, D., & Siu-Yu Lau, S. (2013). Are green buildings more satisfactory and comfortable? *Habitat International*, 95(0), 156-161. doi: http:// dx.doi.org/10.1016/j.habitatint.2012.12.007
- Nulty, D. D. (2008). The adequacy of response rates to online and paper surveys: what can be done. Assessment & Evaluation in Higher Education, 99(3). doi:
- Zigenfus, R. E. (2008). Element analysis of the green building process. (M.S. 1460281), Rochester Institute of Technology, United States -- New York. Retrieved from http://search.proquest.com/docview/89311507?accountid=28930 ProQuest Dissertations & Theses (PQDT) database.

Conventional Buildings versus Green Buildings: Perception of Building Occupants

Project no: PG098-2013A, FL027-2012B

Researchers:

Sharifah Noor Nazim Syed Yahya^{1,} Ati Rosemary Mohd Ariffin^{1,2,} Muhammad Azzam Ismail^{1,2}

¹Department of Architecture, Faculty of Built Environment, University of Malaya, ²Urban and Conservation Tropical Architecture Centre, Faculty of Built Environment, University of Malaya



Funding by University of Malaya Postgraduate Research Fund and the Low Carbon Assessment Strategy – University of Malaya towards a Low Carbon University Campus Flagship Project.

The authors also thank Adrian Leaman of Building Use Studies, UK for licensing the BUS questionnaire and analysis.

METHODS: Identify research problem

Develop objective & research questions

Select study buildings

Obtain clearance from Ethics Committee

Conduct questionnaire survey

Calculate satisfaction, comfort & forgiveness indices

Compare to BUS benchmark

Compare to published data

Calculate performance of study buildings against other buildings us-

ing z-score

QUESTIONNAIRE SURVEY

- Best method to investigate occupant's perception
- Easy to conduct
- Can be generalized
- Cost-efficient

QUESTIONS

- Building Use Studies (BUS) Occupant Survey
- One of two large scale survey used globally for building performance
- Have developed database and benchmarks based on 50 recent buildings surveyed from 17 countries
- Provides an analysis method that is quick and thorough

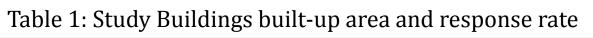
Print form and self-administered

- Returns higher response rate than electronic or postal survey (Baruch, Y., 1999)
- Captures actual occupant of buildings studied on location

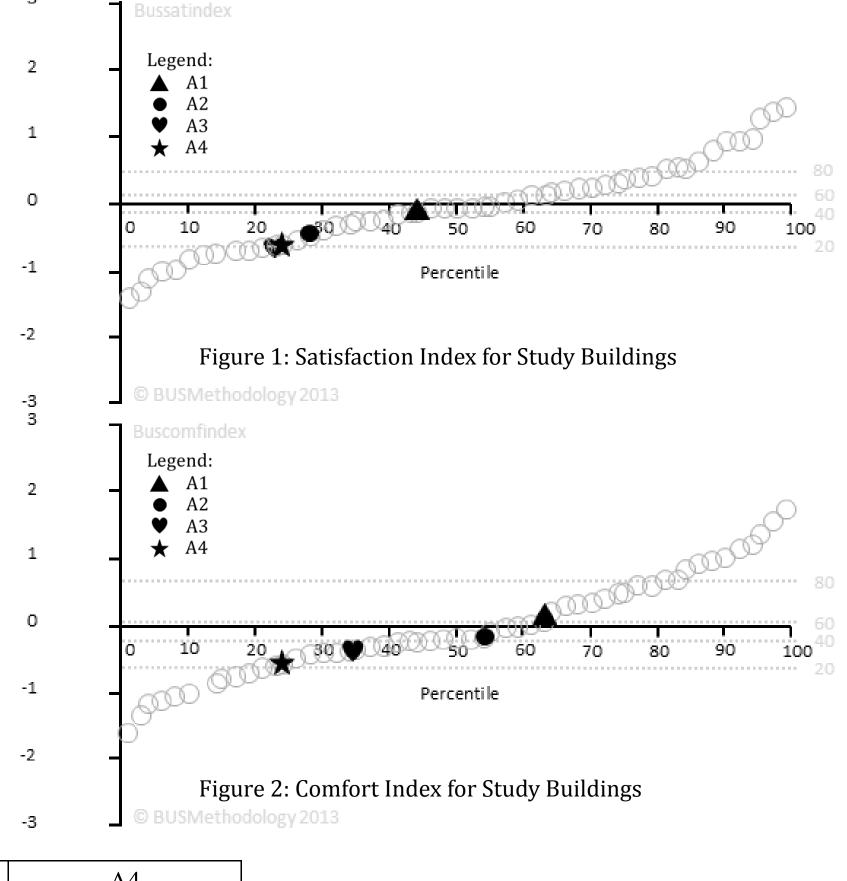
Questions:

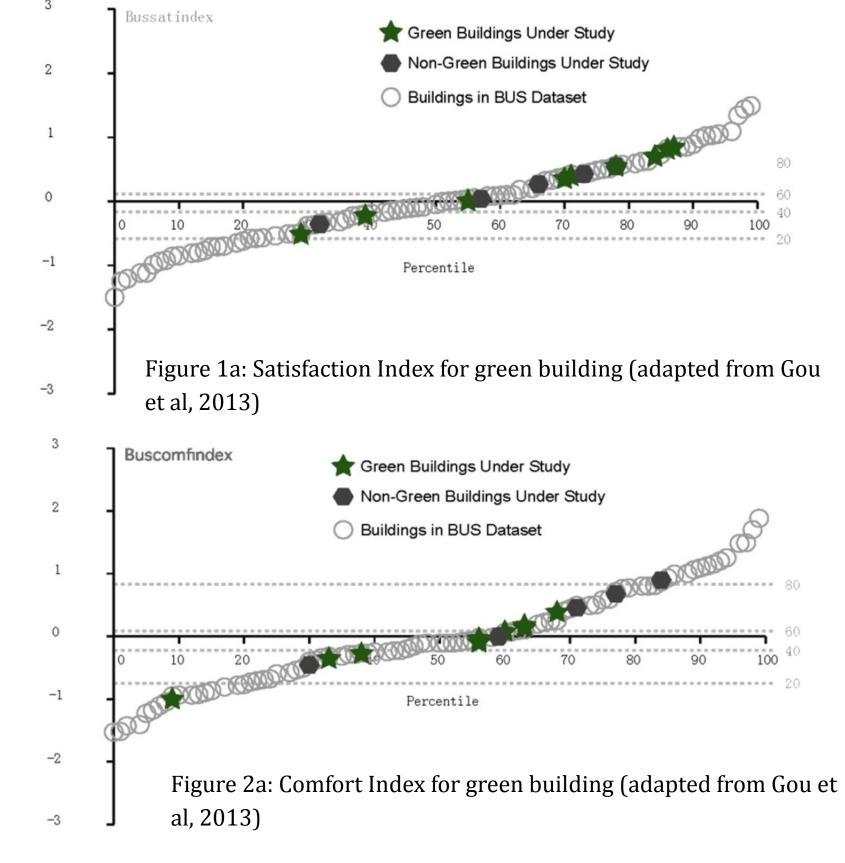
- Demographic questions
- Comfort levels:
- Thermal, Indoor air quality, Acoustic, Visual, Overall
- Satisfaction levels:
- · Design, Needs, Health, Perceived productivity

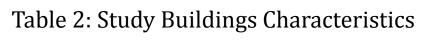
SAMPLING: Public buildings 318 buildings Universities 167 academic University of Ma-

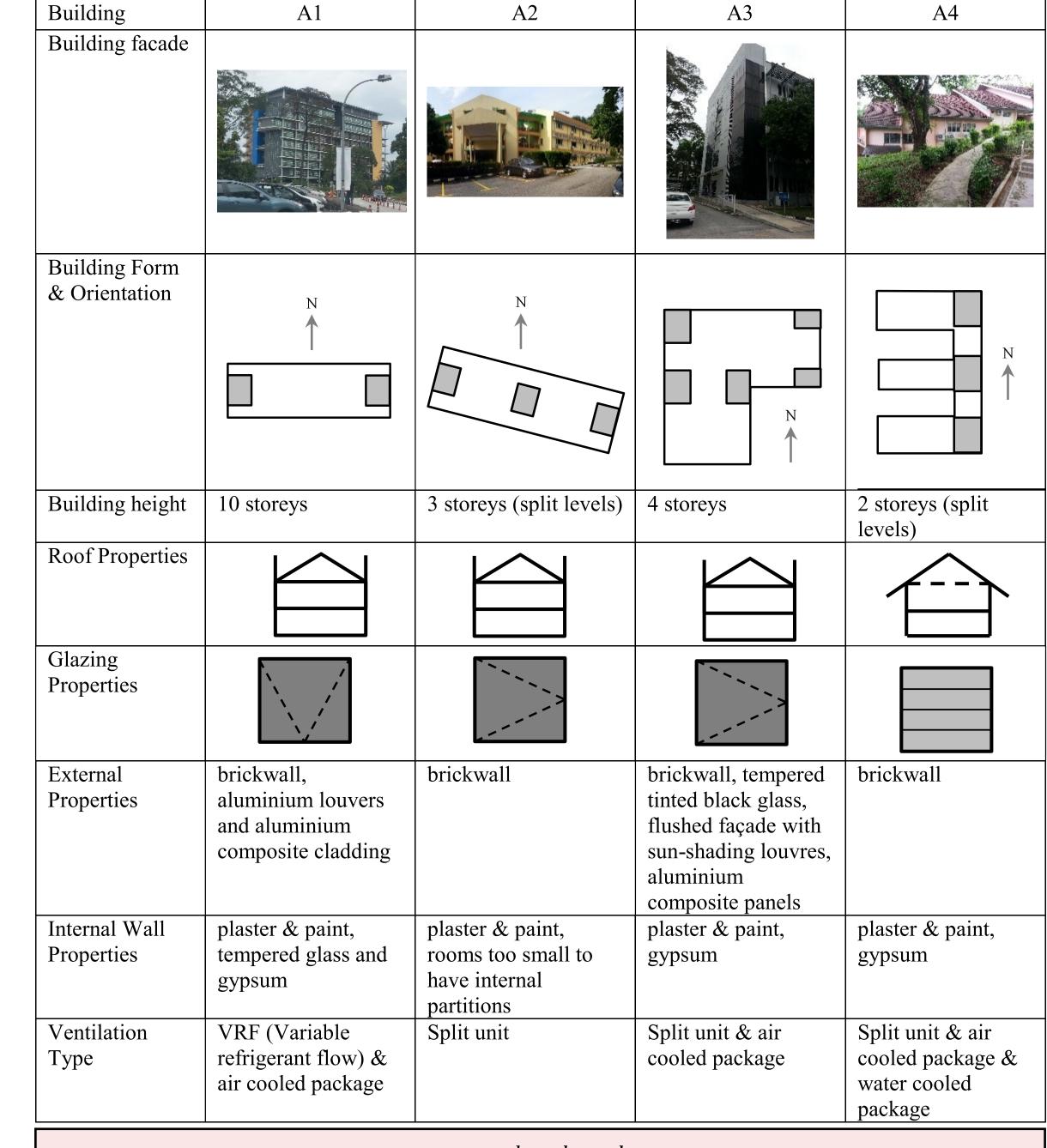


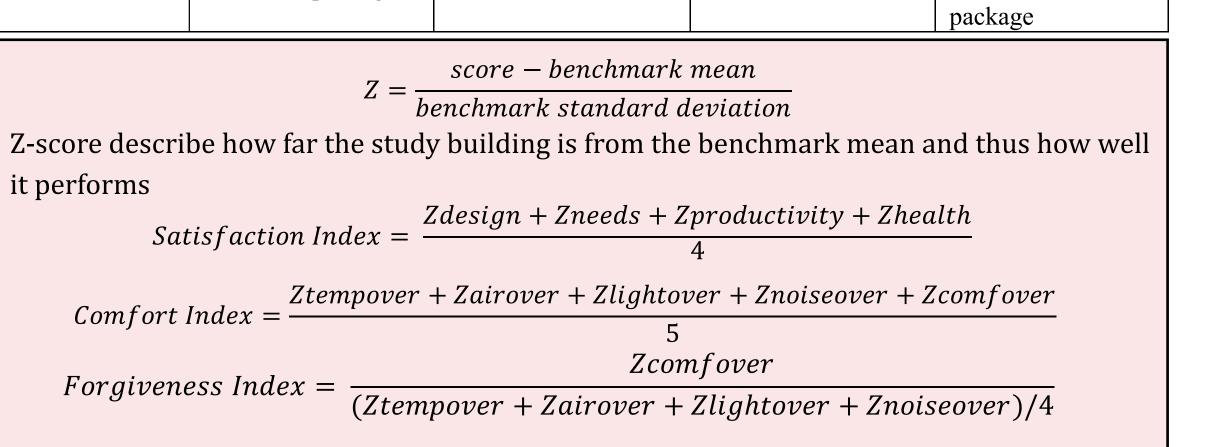
Code Built up area (r	Ruilt up aroa (m2)	Year completed	Survey response
	Dunt up area (m2)		rate (%)
A1	20,611.50	2012	53.33
A2	8,314.01	1999	68.00
A3	7,875.55	1997	72.67
A4	4,945.32	1979	72.67
A5	11,480.50	1996	29.33
A6	3,953.08	1999	4.67
A7	8,913.24	2002	Barely occupied
A8	3,545.48	1971	Barely occupied
		•	











'Forgiveness': a measure for tolerance of the building occupant for its indoor environment

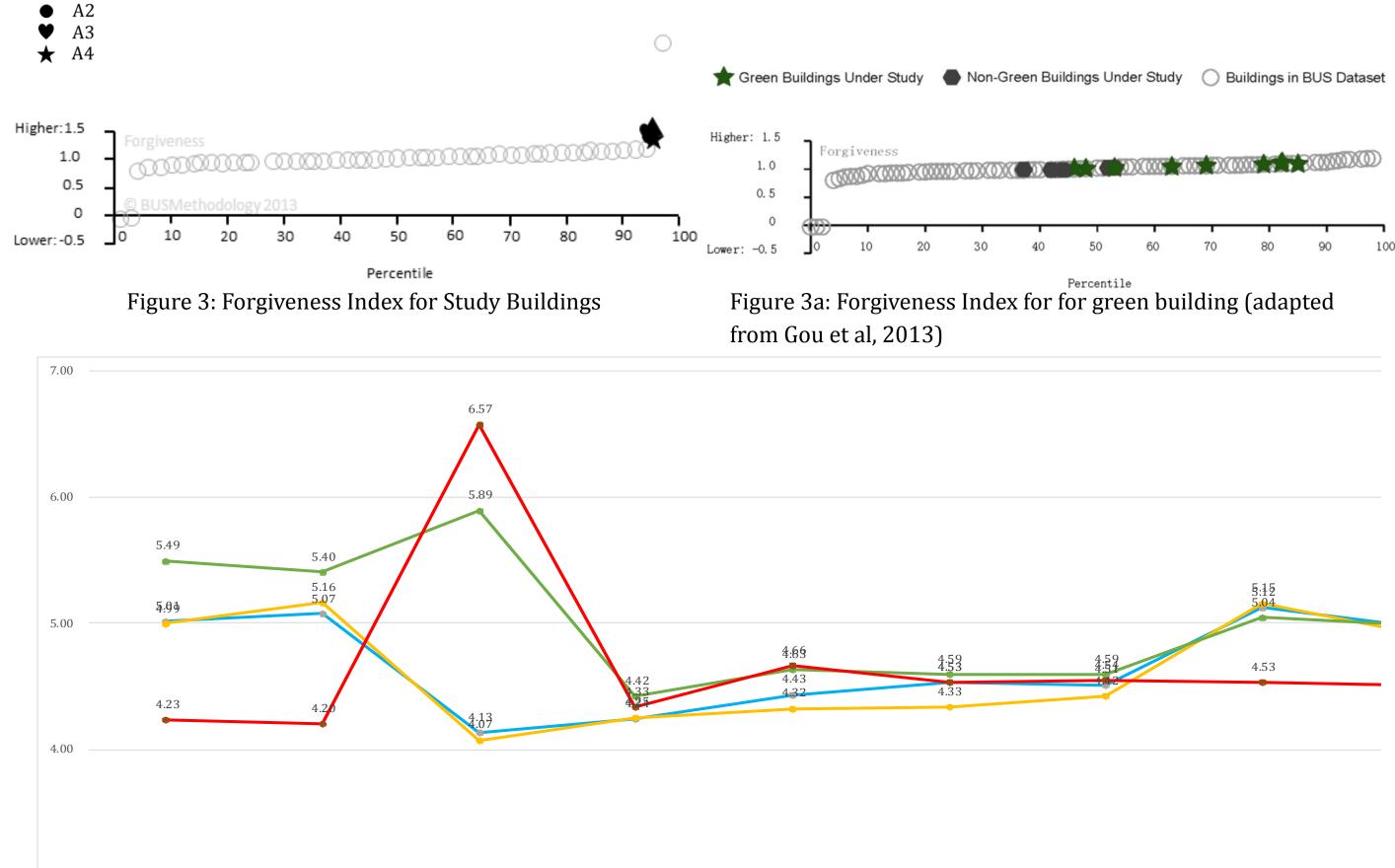


Figure 4: Mean comparison between study buildings and green buildings from published data (Baird, 2010; Gou et al., 2013)

CONCLUSION:

Despite earlier prediction that conventional building will perform less than green building, the study show that the study buildings scored less only for design and needs satisfaction, as well as visual and overall comfort. In addition, their occupants perceived that their productivity increased highest compared to occupants from green buildings. Figure 1-3 show that the study buildings score almost equally with green buildings from Gou et al.'s (2013) study.

In comparison with the BUS benchmark (Figure 4), the study building were below the 50th percentile for satisfaction and comfort. Building A1 often score higher while building A4 is the opposite. Building A1 is 33 years younger than building A4, therefore, it can be concluded that green buildings do not guarantee occupants' satisfaction and comfort but building's age and condition may impose a greater influence.